# Annexe 3: Homicide mechanisms

# Tracking National Homicide Rates: Generating Estimates Using Vital Registration Data

by Kavi Bhalla, Richard Matzopoulos, James Harrison, Lisa Knowlton, Elisabeth Gilgen, and Anna Alvazzi

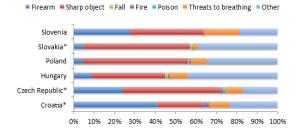
For all graphs in Annexe 3, countries with fewer than 100 homicides in the most recent year have been marked with an asterisk (\*). Results from these countries should be viewed with caution because of the small numbers involved.



#### Europe, Central

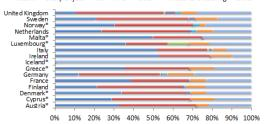
# Europe, Eastern

Firearm Sharp object Fall Fire Poison Threats to breathing Other



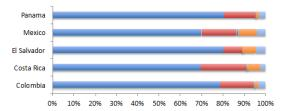
#### Europe, Western

Firearm Sharp object = Fall = Fire = Poison = Threats to breathing = Other



### Latin America, Central

■ Firearm ■ Sharp object ■ Fall ■ Fire ■ Poison ■ Threats to breathing ■ Other

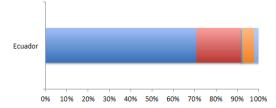


Moldova



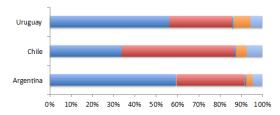
#### Latin America, Andean

■ Firearm ■ Sharp object ■ Fall ■ Fire ■ Poison ■ Threats to breathing ■ Other



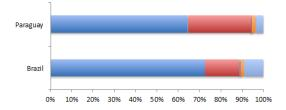
Latin America, Southern

■ Firearm ■ Sharp object ■ Fall ■ Fire ■ Poison ■ Threats to breathing ■ Other



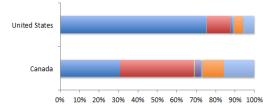
#### Latin America, Tropical

Firearm = Sharp object = Fall = Fire = Poison = Threats to breathing = Other



North America, high-income

Firearm 
Sharp object 
Fall 
Fire 
Poison 
Threats to breathing 
Other



## North Africa & Middle East

Firearm 
Sharp object 
Fall 
Fire 
Poison 
Threats to breathing 
Other

